#### U.S. DEPARTMENT OF ENERGY OFFICE OF CIVILIAN RADIOACTIVE WASTE MANAGEMENT

### PRESENTATION TO THE NUCLEAR WASTE TECHNICAL REVIEW BOARD

SUBJECT: ONGOING SOCIOECONOMIC PROGRAM ACTIVITIES

PRESENTER:

**JOHN CARLSON** 

PRESENTER'S TITLE

**AND ORGANIZATION:** 

**ECONOMIST/PRINCIPAL INVESTIGATOR** 

**TECHNICAL & MANAGEMENT SUPPORT SERVICES** 

SCIENCE APPLICATIONS INTERNATIONAL CORPORATION

LAS VEGAS, NEVADA

PRESENTER'S

**TELEPHONE NUMBER:** 

(702) 794-7875

**OCTOBER 16, 1990** 

#### U.S. DEPARTMENT OF ENERGY OFFICE OF CIVILIAN RADIOACTIVE WASTE MANAGEMENT

### PRESENTATION TO THE NUCLEAR WASTE TECHNICAL REVIEW BOARD

SUBJECT: ONGOING SOCIOECONOMIC PROGRAM ACTIVITIES

PRESENTER: JOHN CARLSON

PRESENTER'S TITLE

AND ORGANIZATION: ECONOMIST/PRINCIPAL INVESTIGATOR

**TECHNICAL & MANAGEMENT SUPPORT SERVICES** 

SCIENCE APPLICATIONS INTERNATIONAL CORPORATION

LAS VEGAS, NEVADA

PRESENTER'S

**TELEPHONE NUMBER:** (702) 794-7875

**OCTOBER 16, 1990** 

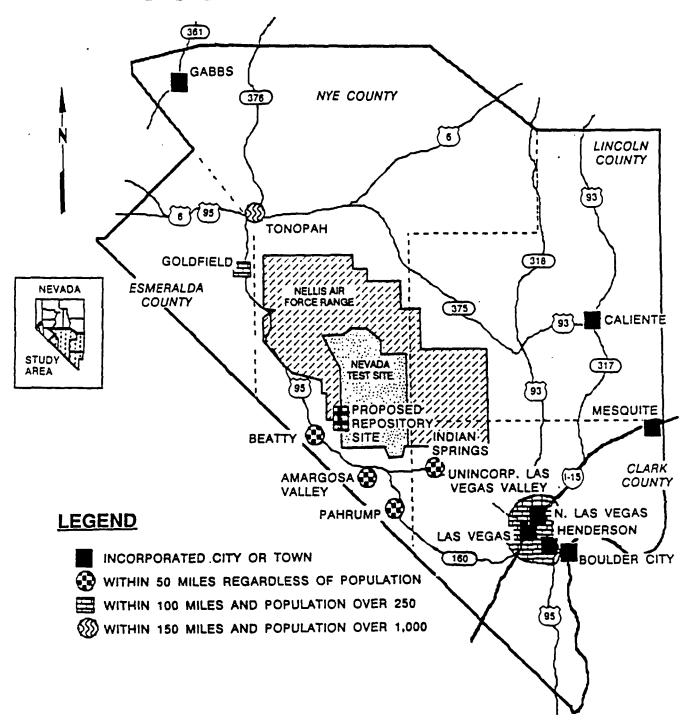
#### **SOCIOECONOMIC ACTIVITIES**

- CHARACTERISTICS OF SOUTHERN NEVADA
- REQUIREMENTS OF YUCCA MOUNTAIN PROJECT
- PROCESS TO ADDRESS REQUIREMENTS

### **SOCIOECONOMIC CHARACTERISTICS**

- GEOGRAPHY
- DEMOGRAPHICS
- ECONOMICS

### GEOGRAPHY OF SOUTHERN NEVADA



#### **GEOGRAPHY**

### SOUTHERN NEVADA - CLARK, LINCOLN AND NYE COUNTIES

- CLARK COUNTY 8,084 SQUARE MILES
  - 95% FEDERALLY OWNED (MAJORITY IS BLM)
  - URBANIZED CENTRAL CITY (CONCENTRATED POPULATION IN ~400 SQUARE MILES)
  - SUBSTANTIAL SOCIOECONOMIC DATA BASE
- NYE, LINCOLN COUNTIES 18,064 AND 10,650 SQUARE MILES, RESPECTIVELY
  - 74% AND 94% FEDERALLY OWNED (MAJORITY IS BLM, NAFR)
  - ONE INCORPORATED PLACE IN EACH COUNTY
  - LIMITED SOCIOECONOMIC DATA BASE

#### **DEMOGRAPHICS**

- CLARK COUNTY 735,892 PEOPLE (1990 PRELIMINARY COUNT)
  - 62% OF STATE POPULATION
  - RAPIDLY GROWING AREA (6,000/MONTH EST.)
  - POPULATION DENSITY 91.0 PERSONS PER SQUARE MILE
- NYE COUNTY 17,722 PEOPLE (1990 PRELIMINARY COUNT)
  - HAS NEARLY DOUBLED IN POPULATION SINCE 1980
  - POPULATION DENSITY .98 PERSONS PER SQUARE MILE
- LINCOLN COUNTY 3,762 PEOPLE (1990 PRELIMINARY COUNT)
  - HAS INCREASED BY 30 PEOPLE SINCE 1980
  - POPULATION DENSITY .35 PERSONS PER SQUARE MILE

#### **ECONOMICS**

- CLARK COUNTY TOTAL EMPLOYMENT 340,000
  - UNIQUELY DIVERSIFIED ECONOMIC STRUCTURE
  - 46% SERVICES (NATIONALLY 26%)
  - LESS THAN 3% MANUFACTURING (NATIONALLY 15%) (EFFECT ON TRADITIONAL E-D MODELS)
- NYE COUNTY TOTAL EMPLOYMENT 11,000
  - 43% AT NEVADA TEST SITE
    - \* OF WHICH ~75% LIVE IN CLARK COUNTY
  - REMAINDER PRIMARILY MINING, SERVICES AND GOVERNMENT
- LINCOLN COUNTY TOTAL EMPLOYMENT 2,000
  - 70% SERVICES AND RETAIL (EFFECT ON TRADITIONAL E-D MODELS)

#### SOCIOECONOMIC REQUIREMENTS

#### MONITORING

- CHARACTERISTICS OF PROJECT WORK FORCE
- COMMUNITY BASED ECONOMIC/DEMOGRAPHIC CHARACTERISTICS
- SERVICES AND FACILITIES
- GRID BASED ECONOMIC/DEMOGRAPHIC CHARACTERISTICS (RADIOLOGICAL MONITORING PROGRAM - RMP)

#### FORECASTING

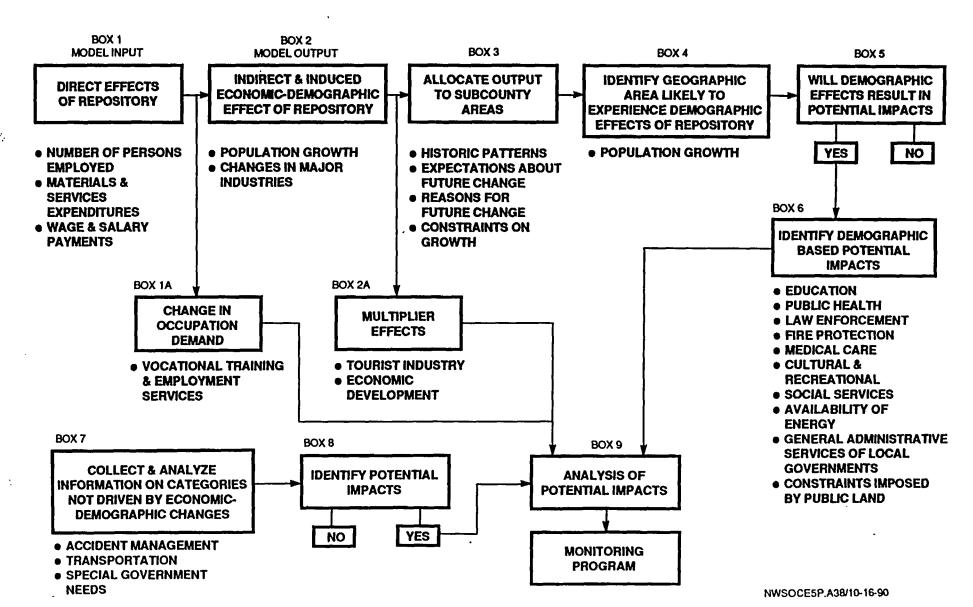
- SHORT TERM 3 TO 5 YEARS (SMP)
- LONG TERM LIFE OF PROJECT PLUS 100 YEARS (RMP)

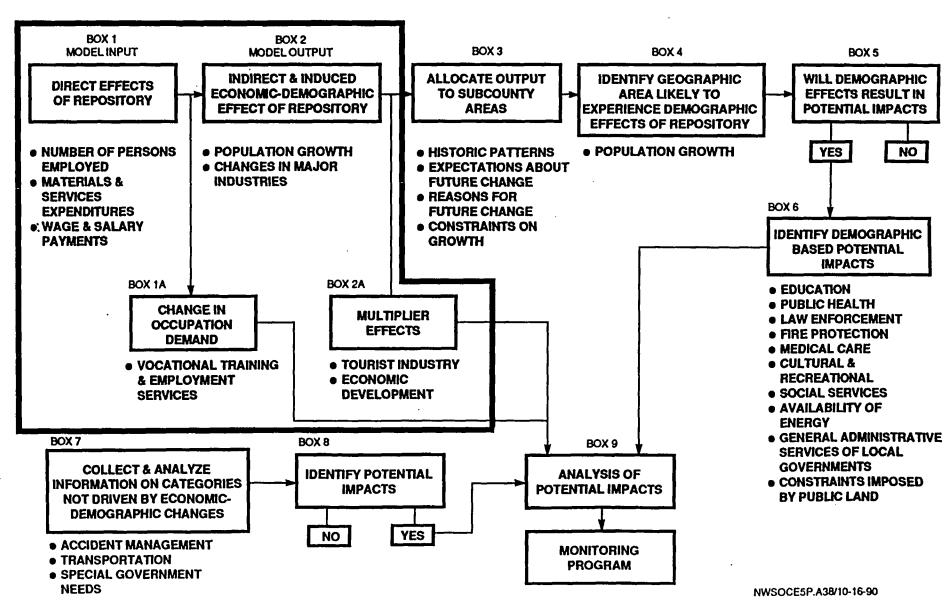
#### IMPACT ASSESSMENT

- AVAILABLE SERVICE/FACILITY CAPACITY
- EVALUATION OF POTENTIAL IMPACTS

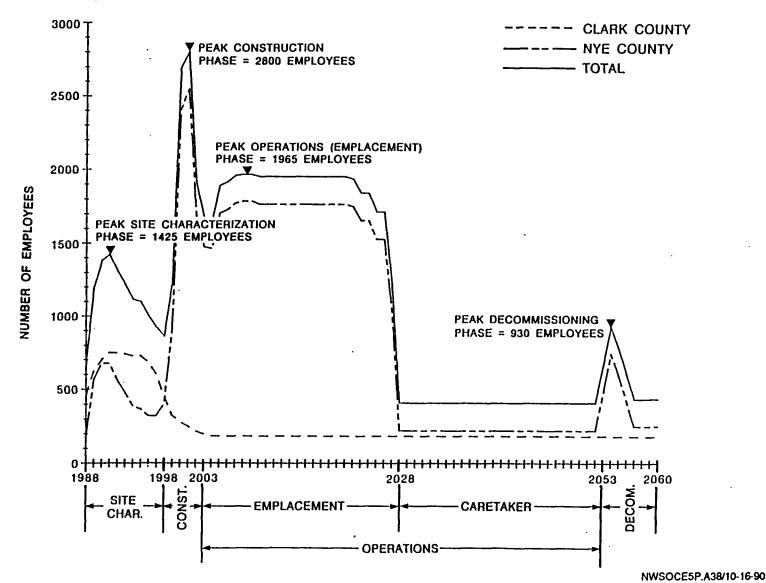
# THE DIVERSITY OF THE PLANNING REGION AND THE COMPLEXITY OF THE FORECASTING REQUIREMENTS

- TWO DISTINCTIVELY DIFFERENT GEOGRAPHIES
- TWO DISTINCTIVELY DIFFERENT DATA BASES
- THREE DISTINCTIVELY DIFFERENT FORECASTING REQUIREMENTS
- INTERACTION WITH STATE AND LOCAL GOVERNMENTS

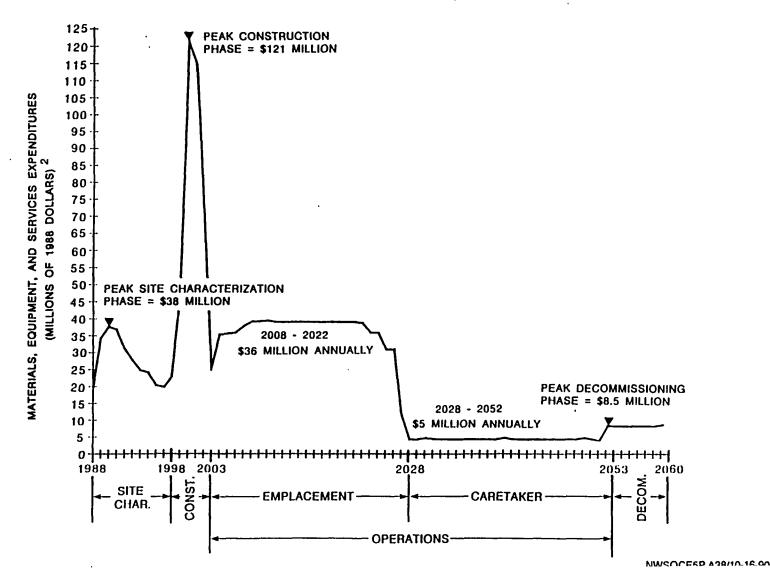




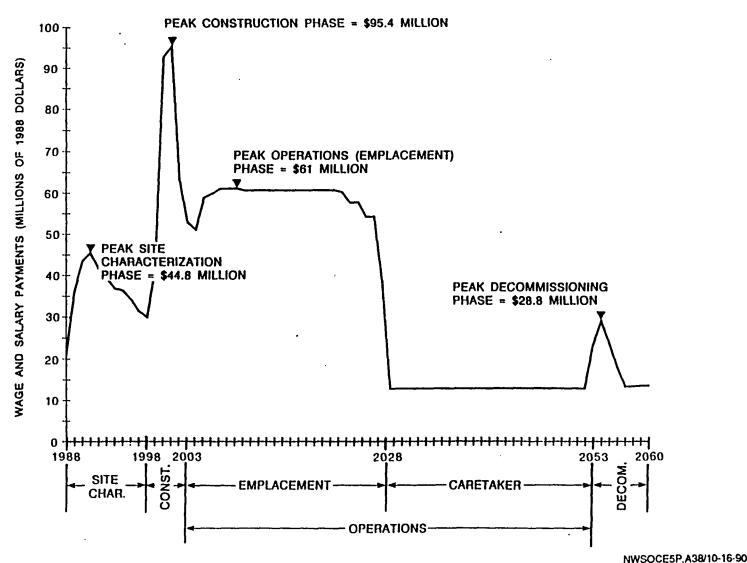
### SECTION 175 REPORT DIRECT REPOSITORY EMPLOYMENT (FTE) PROJECTIONS BY JOB LOCATION IN NEVADA, 1988-2060



# SECTION 175 REPORT PROJECTED ANNUAL REPOSITORY EXPENDITURES FOR MATERIALS, EQUIPMENT, AND SERVICES TO BE USED IN NEVADA, 1988-2060

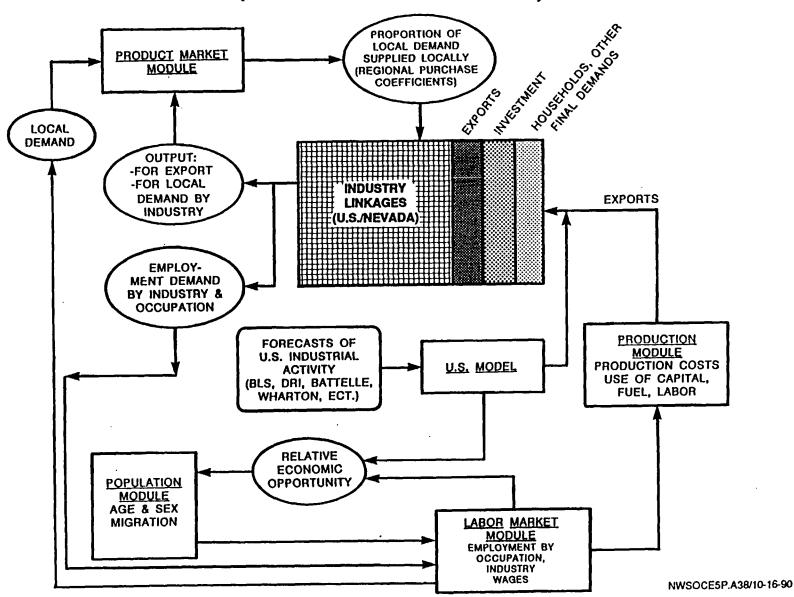


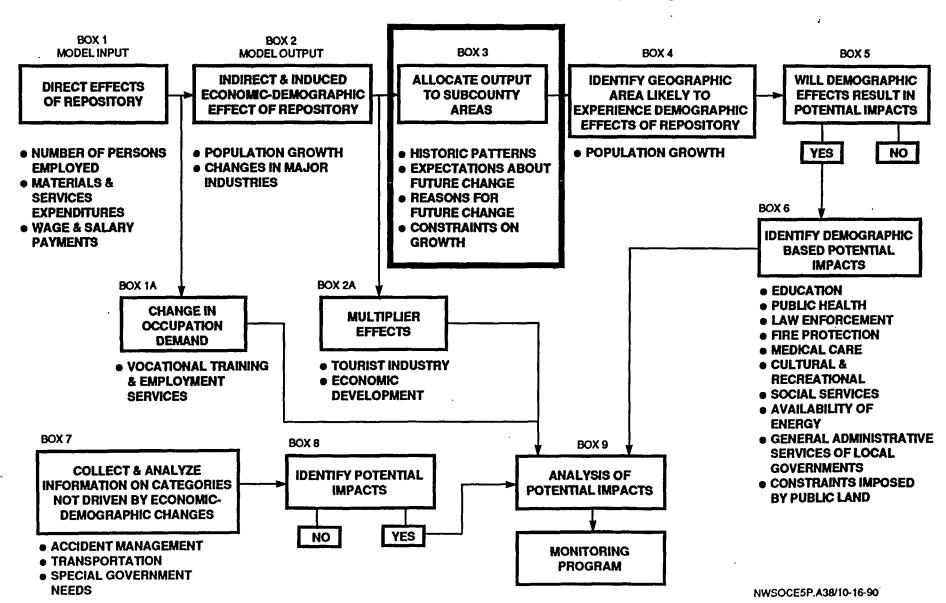
### SECTION 175 REPORT TOTAL ANNUAL REPOSITORY WAGE AND SALARY PROJECTIONS FOR NEVADA WORKERS, 1988-2060

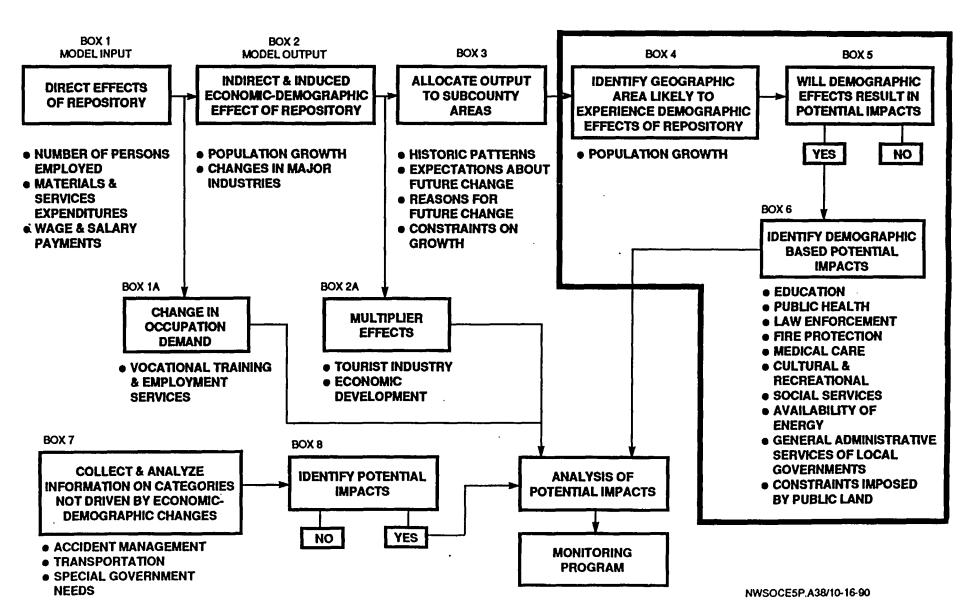


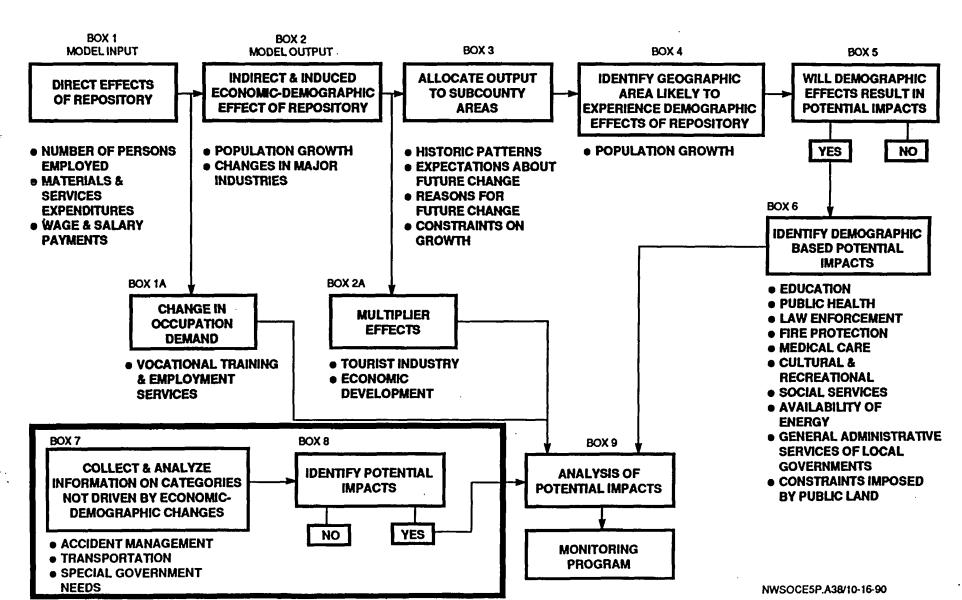
## FLOW DIAGRAM FOR THE REMI MODEL OF NEVADA

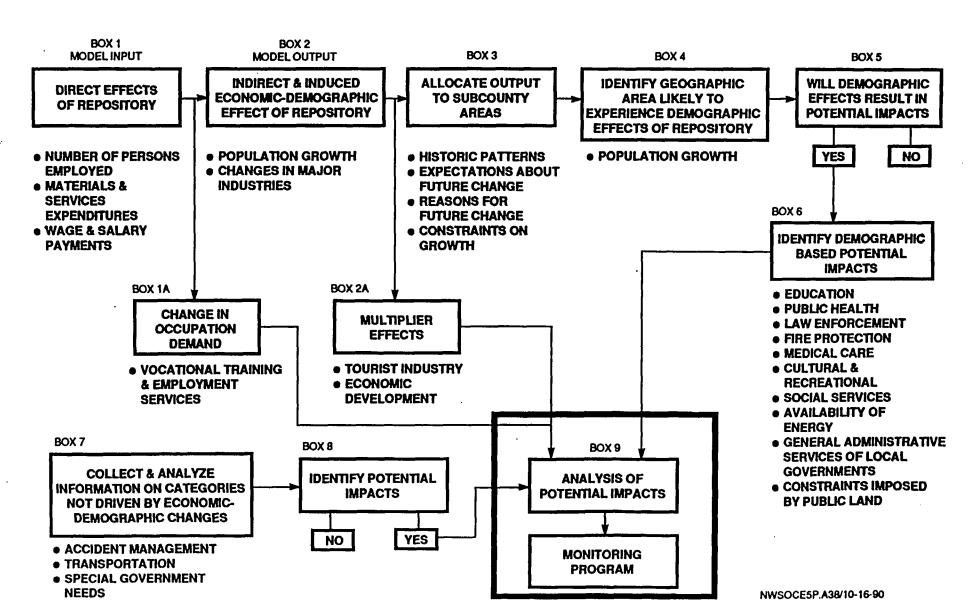
(FOUR NEVADA REGIONS)

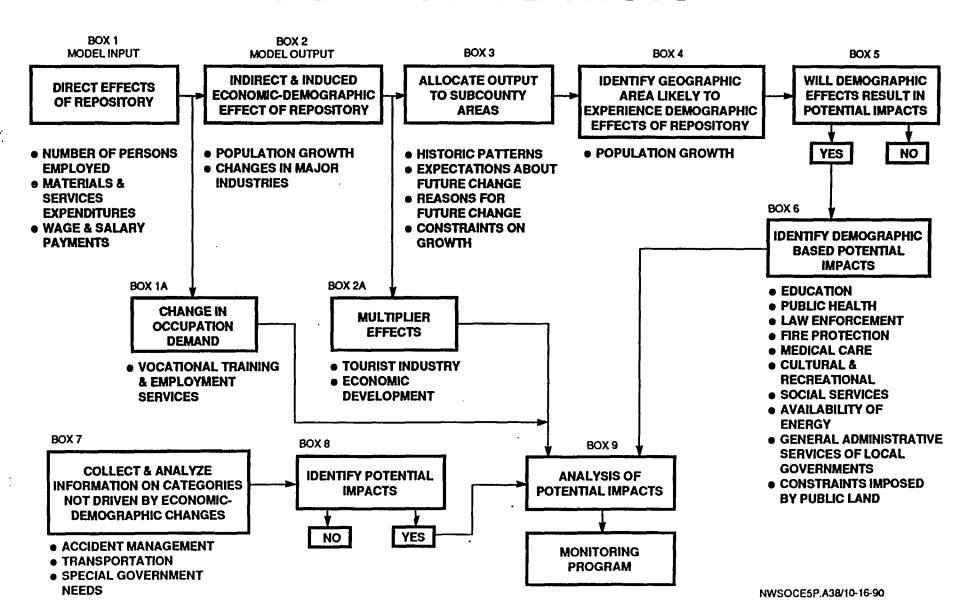






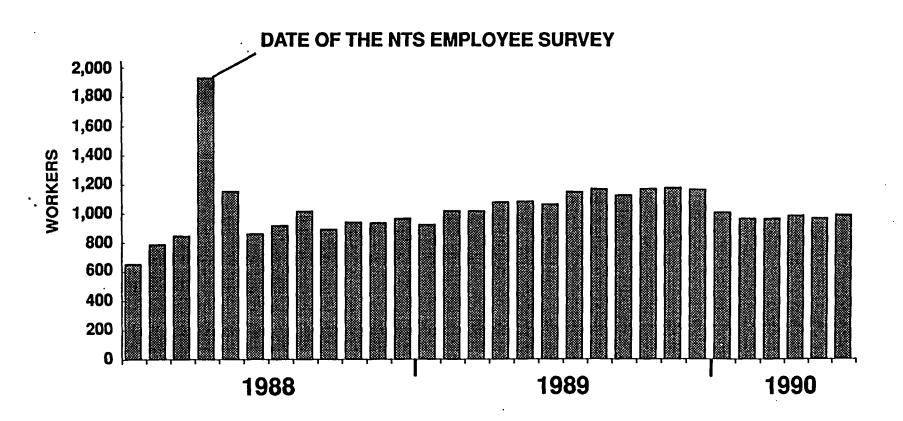






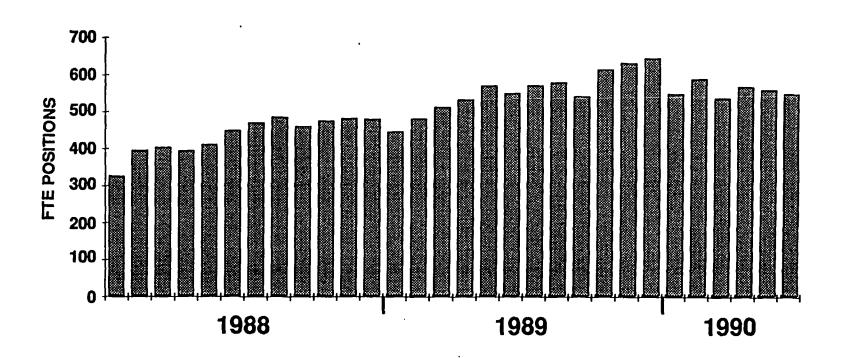
#### **MONTHLY EMPLOYMENT IN NEVADA**

(MONITORING PROGRAM DATA)



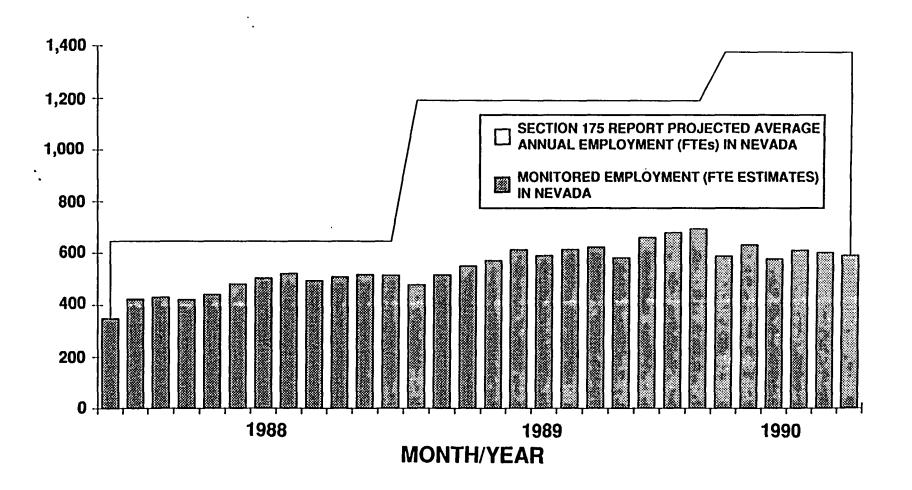
## MONTHLY FULL TIME EQUIVALENTS IN NEVADA

(MONITORING PROGRAM ESTIMATES)



# PROJECTED vs MONITORED EMPLOYMENT (FTE) IN NEVADA

(FULL TIME EQUIVALENTS)



### EVOLUTION OF SOCIOECONOMIC ACTIVITIES

- UNIQUE CHARACTERISTICS
- LIMITATION OF METHODOLOGIES
- PROGRAM REQUIREMENTS
- EVOLVING TECHNICAL PROGRAM