

Post Closure Safety Case

Presented to: Nuclear Waste Technical Review Board

Presented by: Jack N. Bailey Director Regulatory & Licensing Management and Operating Contractor



June 24, 1998



License Application Plan

- Progressively improving understanding of the repository system
 - Natural features
 - Engineered features
 - System performance
- VA develops and assesses
 - Natural features
 - Reference design
 - Design options



License Application Plan

LA Plan Focuses on

- Understanding of the reference design and options
 - Identification and importance of critical elements to overall performance
 - Uncertainties associated with critical elements
 - Consideration of design alternatives and additional design features



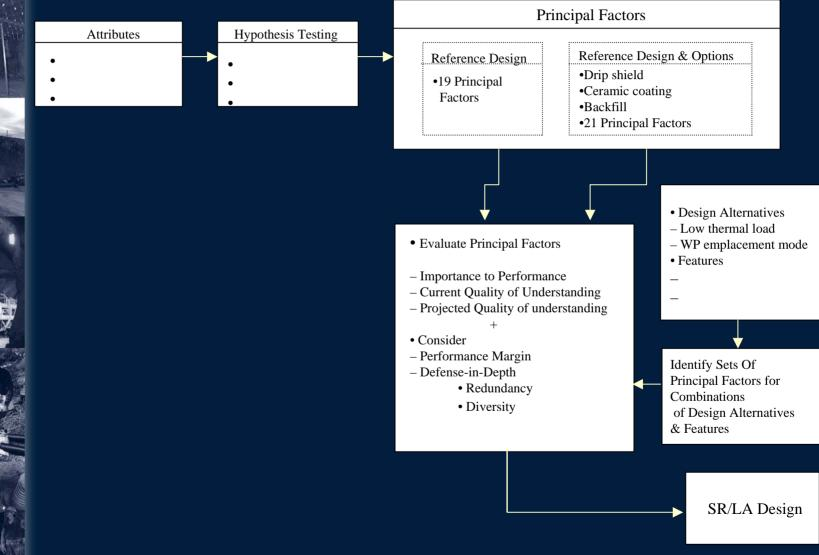
License Application Plan

(continued)

- Potential licensing strategies
 - Defense in depth
 - Margin
 - Detail necessary to docket the license application
- Process to select a Licensing Case
 - Understanding of the system
 - Licensing strategies




Performance Allocation Process





Postclosure Safety Case

- Focus on elements needed to provide reasonable assurance that public health and safety will be protected
 - Comprehensive understanding of the natural and engineered features of the system
 - Incorporation of design margin and defense in depth to mitigate uncertainties
 - Explicit consideration of disruptive processes and events
 - Supporting information from natural and manmade analogues
 - A performance confirmation plan




Comprehensive Understanding of the Natural and Engineered Features of the System

- Majority of radionuclides in the repository not mobile in Yucca Mountain Environment
 - Insoluble/Sorb strongly
- Remainder could be transported by water movement
- Natural features are favorable for limiting water movement
- Site provides predictable and stable environment for engineering features to further limit water movement



- Understand the required performance of the system
- Identify those factors that affect the performance of the system
- Determine Importance of the principal factors with regard to overall system performance
- Determine the current confidence in the understanding and modeling of the principal factors
- Determine the potential confidence in the understanding and modeling of the principal factors
- Determine the performance allocation for LA
- Determine the priority for technical work before LA



Repository System Attributes	Principal Factors and Design Options	Potential Importance to Postclosure Performance
Limited water contacting	Precipitation and infiltration into the mountain	М
waste packages	Percolation to depth	М
	Seepage into drifts	Н
	Effects of heat and excavation on flow	М
	Dripping onto waste package	М
	Humidity and temperature at waste package	М
	Water diversion by drip shield + backfill	Н
Long waste	Chemistry of water on waste package	М
lifetime	package lifetime Integrity of outer carbon steel waste package barrier Integrity of inner corrosion-resistant waste package barrier	
	Ceramic waste package coating	Н
Low rate of release of	Seepage into waste package	М
radionuclides from breached	Integrity of spent fuel cladding	Н
waste packages	Dissolution of uranium oxide and glass waste forms	М
	Neptunium solubility	М
	Formation of radionuclide-bearing colloids	М
	Transport through and out of waste package	М
Radionuclide	Transport through unsaturated zone	М
concentration reduction during	Flow and transport in saturated zone	М
transport from the waste	Dilution from pumping	М
packages	Biosphere dilution	М



Repository System Attributes	Principal Factors and Design Options	Potential Importance to Postclosure Performance	Potential confidence by LA	Performance allocation (confidence goal for LA)	Current Confidence	Priority For Technical Work Before LA
Limited water	Precipitation and infiltration into the mountain	М				
contacting waste packages	Percolation to depth	М				
	Seepage into drifts	Н				
	Effects of heat and excavation on flow	М				
	Dripping onto waste package	М				
	Humidity and temperature at waste package	М				
	Water diversion by drip shield + backfill	Н				
Long waste package	Chemistry of water on waste package	М				
lifetime	Integrity of outer carbon steel waste package barrier	М				
	Integrity of inner corrosion-resistant waste package barrier	Н				
	Ceramic waste package coating	Н				
Low rate of release of	Seepage into waste package	М				
radionuclides from breached	Integrity of spent fuel cladding	Н				
waste packages	Dissolution of uranium oxide and glass waste forms	М				
	Neptunium solubility	М				
	Formation of radionuclide-bearing colloids	М				
	Transport through and out of waste package	М				
Radionuclide	Transport through unsaturated zone	М				
reduction during	Flow and transport in saturated zone	М				
transport from the waste	Dilution from pumping	М				
packages	Biosphere dilution	М				



(continued)

Potential Priority For Repository Potential Performance Current Confidence System Principal Factors and Design Options Importance Allocation Confidence Technical Attributes by LA (Confidence Work to Postclosure Goal for LA) Before LA Performance Limited water Precipitation and infiltration into the mountain м м м м L contacting waste packages М М М м Percolation to depth L Seepage into drifts М м M Н L Effects of heat and excavation on flow М М М L М м м м М L Dripping onto waste package Humidity and temperature at waste package М Н м Н L

Priority for Technical Work

• Low Priority

Current Confidence

- In situ measurements have contributed to understanding
- Models consider variations in percolation flux and rock properties
- Moderate current understanding

Potential Confidence

 No significant improvement can be gained

Performance Allocation

 Moderate importance to postclosure performance

Performance Allocation Development

(continued)

ery 1 es	Principal Factors and Design Options	Potential Importance to Postclosure Performance	Potential Confidence by LA	Performance Allocation (Confidence Goal for LA)	Current Confidence
ater	Precipitation and infiltration into the mountain	М	м	м	М
waste es	Percolation to depth	М	М	М	М
	Seepage into drifts	Н	М	М	М
	Effects of heat and excavation on flow	М	М	М	L
	Dripping onto waste package	М	М	М	М
	Humidity and temperature at waste package	М	Н	М	Н
	Water diversion by drip shield & backfill	Н	Н	Н	М

Priority for Future Work

Priority For Technical

Work

Before LA

L

L L

м L L • High Priority

Current Confidence

Repositor

System Attribute

Limited wa contacting w packages

- Good information on longevity of ceramics and tuff gravels
- Limited information on flow through backfill
- Feasibility of construction needs improvement
- Moderate current confidence

Potential Confidence

- Testing on flow in backfill will improve modeling
- Proof of principles can be demonstrated
 as prototype
- High projected confidence

Performance Allocation

 High importance to postclosure performance



(continued)

Repository System Attributes	Principal Factors and Design Options	Potential Importance to Postclosure Performance	Potential Confidence by LA	Performance Allocation (Confidence Goal for LA)	Current Confidence	Priority For Technical Work Before LA
Long waste package lifetime	Chemistry of water on waste package	М	М	М	М	L
package metime	Integrity of outer carbon steel waste package barrier	М	Н	М	Н	L
	Integrity of inner corrosion- resistant waste package barrier	Н	Н	Н	Μ	Н
	Ceramic waste package coating	Н	Н	Н	М	Н

Priority for Future Work

• High Priority

Current Confidence

- Limited experience and testing of C-22
- Considered large number of effects
 - dry conditions
 - stress corrosion cracking
 - microbiological effect
 - radiation
 - wetting vs. humid air
- Moderate current confidence

Potential Confidence

- Testing can improve confidence in corrosion rates
- High projected confidence

Performance Allocation

High importance to postclosure performance

Performance Allocation Development

(continued)

ory m ites	Principal Factors and Design Options	Potential Importance to Postclosure Performance	Potential Confidence by LA	Performance Allocation (Confidence Goal for LA)
e of	Seepage into waste package	н	М	м
of lides iched	Integrity of spent fuel cladding	н	М	м
kages	Dissolution of uranium oxide and glass waste forms	М	М	М
	Neptunium solubility	М	Н	М
	Formation of radionuclide-bearing colloids	М	М	М
	Transport through and out of	Μ	L	L

Priority for Future Work • Low Priority

Priority For

Technical

Work

Before LA

L

L

L

L

М

L

Current

Confidence

м

м

М

Н

L

L

Current Confidence

waste package

Reposito

Attribu

Low rate

release radionucl

from bread waste pack

Systen

- Available data on transport through granular and iron materials
- Little data on transport through assemblies or surface of internal components
- Theoretical knowledge of small opening transport
- Low current confidence

Potential Confidence

- Testing will not yield full data needs, due to large variations
- Low projected confidence

Performance Allocation

 Low importance to performance



Repositorv Svstem Attributes	Principal Factors and Design Options	Potential Importance to Postclosure Performance	Potential Confidence by LA	Performance Allocation (Confidence Goal for LA)	Current Confidence	Prioritv For Technical Work Before LA
Limited water	Precipitation and infiltration into the mountain	М	М	М	М	L
contacting waste packages	Percolation to depth	М	М	М	М	L
	Seepage into drifts	Н	М	М	М	L
	Effects of heat and excavation on flow	М	М	М	L	М
	Dripping onto waste package	М	М	М	М	L
	Humidity and temperature at waste package	М	Н	М	Н	L
	Water diversion by drip shield + backfill	Н	Н	Н	М	Н
Long waste	Chemistry of water on waste package	М	М	М	М	L
package lifetime	Integrity of outer carbon steel waste package barrier	М	Н	М	Н	L
	Integrity of inner corrosion-resistant waste package barrier	Н	Н	Н	М	Н
	Ceramic waste package coating	Н	Н	Н	М	Н
Low rate of release of	Seepage into waste package	М	М	М	М	L
radionuclides from breached	Integrity of spent fuel cladding	Н	М	М	М	L
waste packages	Dissolution of uranium oxide and glass waste forms	М	М	М	М	L
	Neptunium solubility	М	Н	М	Н	L
	Formation of radionuclide-bearing colloids	М	М	М	L	М
	Transport through and out of waste package	М	L	L	L	L
Radionuclide	Transport through unsaturated zone	М	М	М	L	М
concentration reduction during	Flow and transport in saturated zone	М	М	М	L	М
transport from the waste	Dilution from pumping	М	н	М	Н	L
packages	Biosphere dilution	М	М	М	М	L

Example Performance Allocations For Design Options

Repository System Attributes	Principal Factors and Design Options	VA Reference Design	VA Reference Design + Drip Shield/Backfill	VA Reference Design + Ceramic WP Coating	VA Reference Design + Drip Shield/Backfill + Ceramic WP Coating
Limited water contacting waste	Precipitation and infiltration into the mountain	М	М	М	L
packages	Percolation to depth	М	М	М	L
	Seepage into drifts	Н	М	М	L
	Effects of heat and excavation on flow	М	М	М	L
	Dripping onto waste package	М	М	М	L
	Humidity and temperature at waste package	М	М	М	L
	Diversion by drip shield + backfill		Н		Н
Long waste package lifetime	Chemistry on waste package	М	М	L	L
package menne	Integrity of outer carbon steel waste package barrier	М	М	М	L
	Integrity of corrosion-resistant waste package barrier	Н	Н	Н	Н
	Integrity of ceramic waste package coating		1	Н	Н
Low rate of release of	Seepage into waste package	М	М	М	L
radionuclides from breached	Integrity of spent fuel cladding	М	М	М	L
waste packages	Dissolution of uranium oxide and glass waste forms	М	М	М	L
	Neptunium solubility	М	М	М	L
	Formation of radionuclide-bearing colloids	М	М	М	L
	Transport through and out of waste package	М	L	L	L
Radionuclide concentration	Transport through the unsaturated zone	М	М	М	L
reduction during transport from	Flow and transport in the saturated zone	М	М	М	L
the waste packages	Dilution from pumping	М	М	М	L
	Biosphere dilution	М	М	М	L



Example Principal Factors for Alternatives

Post Closure Safety	Principal Factors for VA	Design Features from
Strategy Attributes	Reference Design and Options Precipitation and infiltration	Alternatives Study
	into the mountain	Surface Modification (Alluvium, Drainage)
Water Contacting	Percolation to depth	
Waste Package	Seepage into drifts	Metal Lined Drift, Ceramic Lined Emplacement Borehole, Near Field Rock Treatment
	Effects of heat and excavation on flow	Thermal Load
	Dripping onto waste package	
	Humidity and temperature at waste package	Temperature Limits, Waste Package Size/ Spacing, Aging, Blending, Rod Consolidation, Ventilation, Drift Size/ Diameter
	Diversion by Drip Shields or Backfill	Drip Shield, Richards Barrier, Backfill
	Chemistry on waste package	
Waste Package Lifetime	Integrity of outer carbon steel waste package barrier	
	Integrity of inner corrosion- resistant waste package barrier	1 or 2 Corrosion Resistant Materials
	Integrity of Ceramic Waste Package Coatings	Ceramic Coating
	Seepage into waste package	
	Integrity of spent fuel cladding	Additives, Filler
Mobilization Rate Of Radionuclides	Dissolution of uranium oxide and glass waste forms	
	Neptunium solubility	
	Formation of radionuclide- bearing colloids	Diffusive Barrier, Getters
	Transport through and out of waste package	
	Transport through the unsaturated zone	
Concentration Of Radionuclides in	Flow and transport in the saturated zone	
Ground Water	Dilution from pumping	
	Biosphere dilution	